

BRIGADE is a market-leading software package for structural analysis and design of bridges and civil structures.

BRIGADE provides a complete range of static and dynamic analysis procedures, moving vehicle loads and non-linear capabilities in a user-friendly environment.

The BRIGADE Software Suite is available in two different versions:

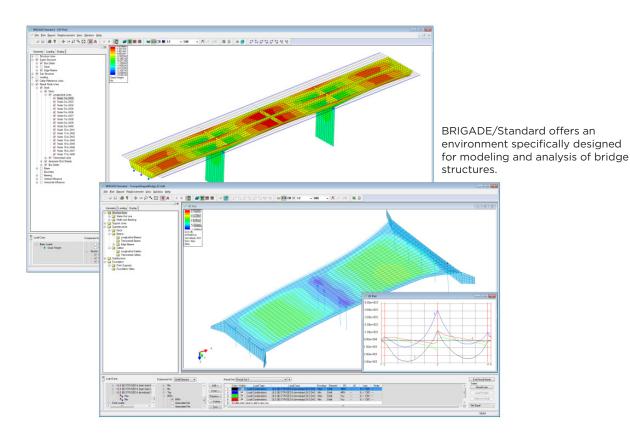
- BRIGADE/Standard, a highly efficient modeling tool aimed for common standard bridge structures; and
- **BRIGADE/Plus**, a general modeling tool enabling advanced analysis of all types of bridges and civil structures.





PRODUCT OVERVIEW: BRIGADE/STANDARD

BRIGADE/Standard has a unique user interface specifically designed for 3D modeling and analysis of the most common types of bridge structures. The intuitive interface is easy-to-learn for new users and yet highly productive for experienced users.



The parametric modeling concept is based on typical bridge components such as stake-out line, support lines, bridge deck, longitudinal and transversal beams, prestressed tendons, supports, foundation etc. In addition, BRIGADE/Standard includes predefined loads, vehicles and load combinations in accordance with a wide range of design codes including the Eurocodes with various National Annexes.

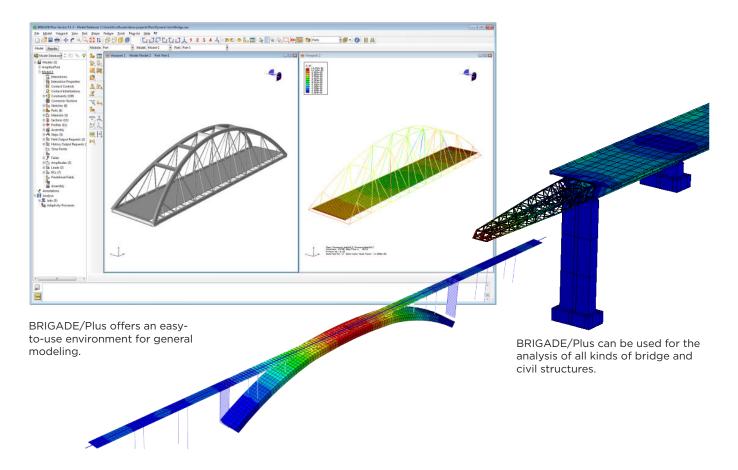
The results are easily visualized in 3D plots and 2D graphs and can be exported to MS Word or MS Excel. Results can automatically be exported to the reinforcement module ConcreteDesigner or to customer's own tools for design of reinforcement.





PRODUCT OVERVIEW: BRIGADE/PLUS

BRIGADE/Plus provides an easy-to-use environment for modeling of all types of bridges and civil structures. The intuitive user-interface integrates modeling, analysis and visualization of results and the parametric, feature based modeling concept enables efficient modeling of complex structures.



In order to facilitate the modeling, BRIGADE/Plus includes predefined loads, vehicles and load combinations in accordance with a wide range of design codes including the Eurocodes with various National Annexes. BRIGADE/Plus offers a complete range of advanced analysis capabilities such as transient and steady state dynamic analysis, non-linear material models and contact simulations.

The results are easily visualized in 3D plots and 2D graphs. The integrated report generator can be used for efficient creation of input and result reports.

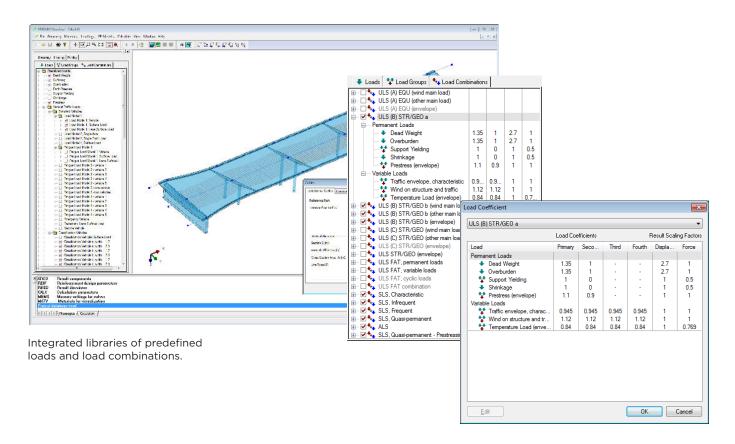
Results can be automatically exported to the reinforcement module ConcreteDesigner or to customer's own tools for design of reinforcement.





MODELING CAPABILITIES

In order to enable time efficient modeling, BRIGADE includes libraries of predefined loads, vehicles and load combinations in accordance with a wide range of design codes including the Eurocodes. The predefined loads include permanent loads such as dead weight, surfacing, earth pressure, support yielding, shrinkage and prestress as well as variable loads such as moving traffic loads, braking forces, centrifugal forces, surcharge, temperature, wind and seismic loads.



BRIGADE allows for analyses of prestressing effects. The alignments of longitudinal and transversal tendons are easily defined. Shortterm losses due to friction, wobble and anchorage are calculated automatically. Long-term losses due to shrinkage, creep and relaxation can be defined based on the calculated stresses in the concrete and tendons.

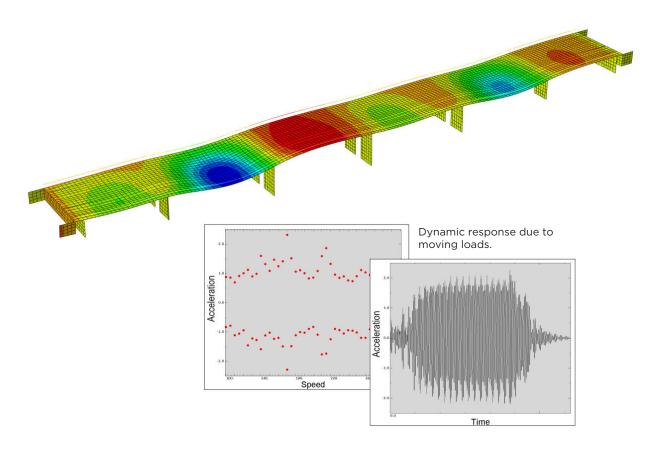
The load combination capability in BRIGADE is specially designed for the needs within bridge engineering. It automatically takes into account whether loads are permanent or variable and if they induce adverse or relieving effects on the structure. Load combinations can be user-defined or imported from an integrated library of predefined load combinations in accordance with various design codes.





MODELING CAPABILITIES

BRIGADE includes a market-leading technique for evaluation of the static response due to moving loads. The technique is based on influence surfaces and mesh-independent traffic lane alignments. Vehicles can consist of axles with fixed or variable internal distances in combination with moving surface loads.



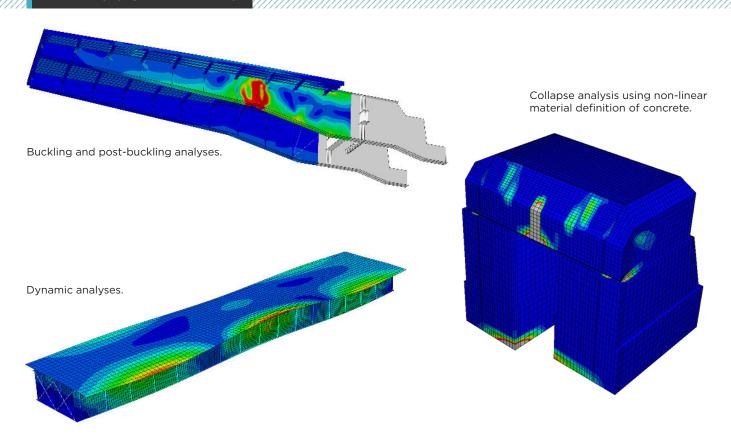
Multiple simultaneous vehicles in different lanes are handled automatically. Vehicles can be created manually or generated from a library of design code specific vehicles e.g. the Eurocodes with various National Annexes.

In addition, BRIGADE/Plus offers efficient analysis of the dynamic response due to moving loads. Predefined high-speed trains according to the Eurocodes are provided as well as the possibility to create user-defined vehicles. The vehicles are analyzed for a user-defined set of speeds. Results are automatically enveloped in order to enable efficient evaluation and reporting.





ANALYSIS CAPABILITIES



Analysis Procedures

BRIGADE offers a wide range of analysis procedures:

- Linear and nonlinear static response
- Eigenvalue buckling
- Unstable collapse and post buckling
- Natural frequency extraction
- Modal dynamic time history
- Implicit dynamic time history
- Steady-state dynamic response

- Random response
- Time dependent creep and shrinkage analysis
- Segmental construction analysis
- Submodel analysis
- Transient heat transfer analysis
- Steady-state heat transfer analysis
- Sequentially coupled thermal-stress analysis

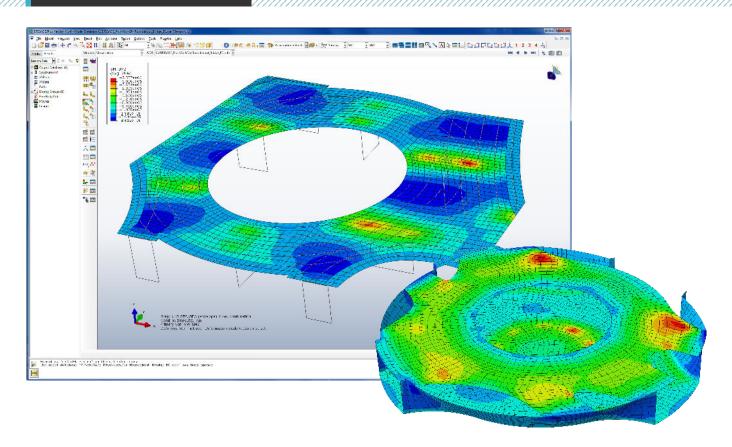
Special Analysis Techniques

BRIGADE includes several advanced analysis techniques such as the "Free Body Cut" technique that enables an automatic calculation of the resulting beam section forces for user-defined sections in shell and solid models. This technique is available for all types of loads including moving traffic loads.





ANALYSIS CAPABILITIES



Non-linear Capabilites

BRIGADE/Plus offers a wide range of advanced non-linear capabilities including geometrical non-linearity, non-linear material behavior as well as contact interactions. The library of constitutive models includes e.g. concrete, metals, Drucker-Prager and Drucker-Prager/Cap. Material behavior includes temperature and strain rate dependency.

BRIGADE/Plus offers a robust contact capability. Contact can be defined between two deformable bodies or between a deformable body and a rigid surface.

- Element- or node-based contact surfaces
- Hard or softened contact
- Small or finite sliding formulation
- Frictional behavior
- Damping

Solver

BRIGADE includes an integrated ABAQUS solver from SIMULIA, the world's leading provider of advanced finite element solvers. This assures:

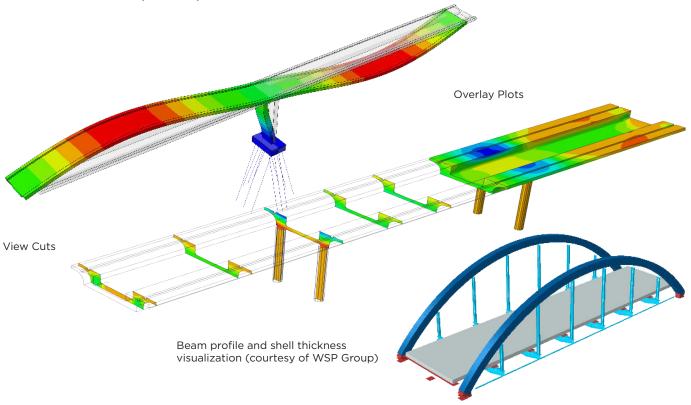
- Accurate and reliable results
- Robust solution of non-linear cases
- Efficient solution of large models





POST-PROCESSING CAPABILITIES

BRIGADE includes a complete range of post-processing capabilities including a plot control panel where sets of results easily can be created, plotted and reported. Results from the same analysis can be visualized in multiple viewports.



Result plots can be animated and screenshots can be exported to various file formats.

BRIGADE offers a wide range of result plots:

- Contour plots
- Vector plots
- Deformation plots
- Overlay plots
- View cuts
- Iso-surface plots
- XY diagram plots
- Critical moving load position plots

In addition, important model properties can be visualized, such as:

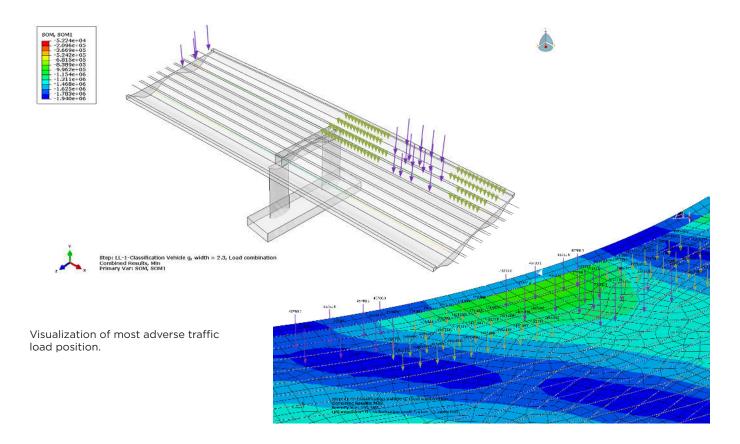
- Beam profile and shell thickness
- Material orientation
- Load position and intensity





POST-PROCESSING CAPABILITIES

BRIGADE offers the possibility to visualize the most critical moving load positions. Choose a point of interest on the structure and a result component and BRIGADE will visualize the moving load position that has been calculated to be the most adverse. This is an easy-to-use feature that facilitates the understanding of the results from the moving load analysis.



BRIGADE also includes report generators for enabling time efficient creation of input and result reports. The input report includes a complete description of the model geometry, material properties, loading, boundary conditions etc. The result report is based on a userdefined set of results that can contain an arbitrary number of load cases, load combinations, result components etc.

The required reinforcement in Ultimate and Serviceability Limit State can be calculated using the addon module ConcreteDesigner. The calculations are carried out in accordance with the requirements in the Eurocodes. In Serviceability Limit State the design of reinforcement is based on a crack width limit criteria. Reinforcement in slabs can be orthogonal or non-orthogonal.





FEATURE OVERVIEW

Modeling Concept	Standard	Plus
Parametric modeling of conventional bridge structures		o
General feature based geometry modeling		o
CAD import/export		
Scripting		
Element Library		
Beam elements	•••••	•••••
Truss elements	•••••	•••••
Shell elements		
Membrane elements		•••••••••••
Solid elements		
Spring elements		
Dashpots		

Connector elements

Rigid elements

Mass elements

Analysis Procedures

Static stress/displacement analysis
Natural frequency analysis
Modal transient dynamic analysis
Non-linear transient dynamic analysis
Steady state dynamic analysis
Response spectra analysis
Random response analysis
Eigenvalue buckling
Non-linear buckling and post-buckling
Sub model analysis
Segmental construction analysis
Time dependent creep and shrinkage analysis
Heat transfer analysis (transient & steady-state)
Sequentially coupled thermal-stress analysis





FEATURE OVERVIEW

Loading	Standard	Plus
Libraries of permanent and variable loads in accordance with		
various design codes	······•	••••••
Fully automatic analysis of static response due to moving loads	•••••	•••••
Fully automatic analysis of dynamic response due to moving loads .		•••••
Libraries of predefined vehicles in accordance with various		
design codes		•••••
Pre-stressing using tendons with arbitrary alignment	•••••	•••••
Calculation of pre-stress losses		·····
Advanced load combination algorithms	•••••	·····
Libraries of predefined load combinations in accordance with variou	S	
design codes	······o	······

Non-linear Capabilities

Geometric non-linearity (large deflections and rotations)	
Material non-linearity (concrete, metals, Drucker-Prager etc)	
Contact interaction (hard or softened, damping, friction)	

Post-processing

Contour plots	••••••••••••
Deformation plots	
XY diagram plots	•••••••••••••
Vector plots	
Tick mark plots	
Overlay plots	
View cuts	
Visualization of critical traffic load positions	
Beam profile and shell thickness visualization	
Tabulated results	o
Animation of results	
Input report generator	O
Result report generator	





SUPPORT & SERVICES

TECHNIA have highly qualified simulation engineers that offer:

- Hotline and email support
- Introductory training courses for new users
- Advanced training courses for experienced users
- Customized training courses at clients office



Contact BRIGADE Support

Start a new support ticket by sending an e-mail to: brigade.support@technia.com

Our support-team is always on stand-by, ready to assist you with software related problems associated to BRIGADE.

Spoken languages include: English, Swedish, and Norwegian.

Users also have access to our online Knowledge Database containing tutorials, workshops, example models, academic reports, articles, and other scientific publications. TECHNIA can also offer customized solutions to the specific needs of the client.

TECHNIA has a long experience within advanced finite element analysis and can offer participation in complicated projects.

Discover more at www.technia.com/software/brigade

ABOUT TECHNIA

TECHNIA is Making Product Creation Sustainable

Go Explore the boundaries of product development with a robust portfolio of cutting-edge digital solutions. Work Together with the world's leading PLM & engineering consultants. Keep Learning with a fleet of experienced discipline experts. Build Trust and broaden your customer base with industry-defining innovations.

The Virtual Twin Expert Partner paves the way for your creativity and prosperity.

For more information visit www.technia.com

